# LOADER LIGHTING

# For Models : All Large Mining Class Loaders



# LED LIGHTING CATALOG

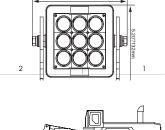


# ENGNEER LIGHTING SOLUTIONS

Vision X lighting fixtures are not merely lighting systems, they are engineered lighting solutions. They provide increased efficiency, increased safety, decreased environmental impact, and decreased costs. Vision X LED lights offer a large increase in energy efficiency over older technologies while also increasing the safety and productivity of the working environment by outputting 80% more light than the fixtures used previously.









### **2D BLUEPRINT**


Vision X Lighting begins each project with a customer provided list of machines to be retrofitted, then gathers the technical information for those machines.

### **3D MODEL**

A 3D model is built to the customer's specifications, then carried over into the rendering.

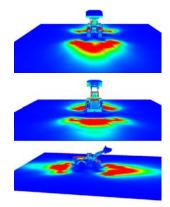






### **SIMULATION RENDER**

A simulation rendering ensures the final product will meet the customer's lighting requirements.



### SOLUTION

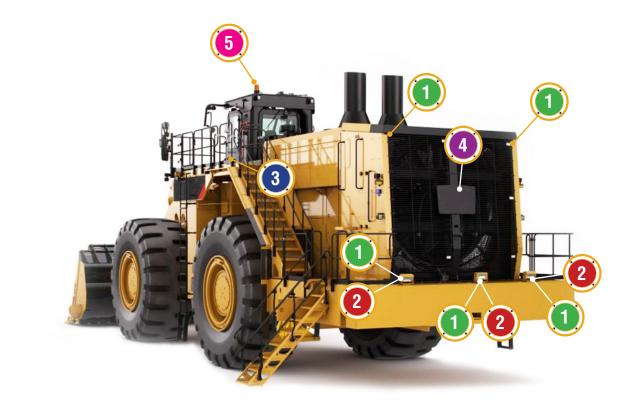
Vision X Lighting creates a complete breakdown of the customer's specific needs to meet their safety requirements.





# LOADER LIGHTING FITOUT GUIDE







FORWARD LIGHTING BT-SERIES WORK LIGHT

Number of Fixtures : Vehicle Specific Location : Front, Rear Beam Pattern : 60° Flood Optional, Elliptical 30/65° Part # : **BHB071260L** 



OPTIONAL WORK AREA LIGHTING BT-SERIES WORK LIGHT Number of Fixtures : Vehicle Specific

Location : Front, Rear Beam Pattern : 60° Flood Optional, Elliptical 30/65° Part # : **BHB072060** 



LADDER & ENGINE LIGHTING BT-SERIES WORK LIGHT

Number of Fixtures : Vehicle Specific Location : Top Cab Beam Pattern : 60° Flood Part # :BLB050460



# ACCESSORY LIGHTING 2&3 DIGIT LED ID BOARDS

Number of Fixtures : **1** Location : **Side Panel** Colors Available : Green, Red, Amber in 2&3 Digits Part # : MIL-ID02R (Red Shown)





# ACCESSORY LIGHTING HEAVY DUTY BEACON

Number of Fixtures : 1 Location : Top of Cab Colors Available : Green, Red, Blue, Amber, White Part # : MIL-HDBA (Amber Shown)





# DRIVING / WORK AREA LIGHTING Product Information

### Application

OEM replacements will out perform the factory lighting by over 80% on the effective work area. Simple quick connect wiring allows for one time wiring and no further electrical wiring to change the fixture. 3D analysis allows for site specific aiming with our patented aiming system. Industry leading LED light output, size, weight and reliability for reduced unscheduled maintenance.

### **SPECIFICATIONS BHB HEAVY DUTY 12 LED**

### Mechanical Information:

Fixture Weight:	4.96 lbs (2.25kg)
Shipping Weight:	6.05 lbs (2.74kg)
Mounting:	Single Bolt M10
lectric Specifications:	
Operating Voltage:	11-65VDC
Wattage:	84W
Operating Temp:	-40°C ~ 80°C
Vibration:	60Grms
Connector:	2 Pin Deutsch
onstruction:	
Housing:	Die-Cast 6061 Aluminum
Finish:	Gloss Black & Gloss Yellow Beze
Lens:	Polycarbonate Lens
ED	
LED:	XP-L(CREE)

LED.	AF-L(UNEE)
Amp Draw:	7.0A@12V
Lifespan:	50,000 hr

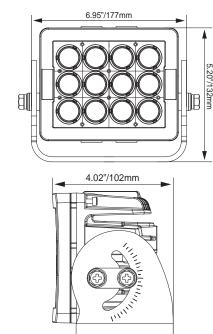
### **RATINGS:**

EMC Emission:	(CISPR 25) Edition 3.0 (2008-03) Class 3
Ingress Protection:	IP-68, IP69k



PART #:	<b>BEAM PATTERN</b>
<b>1</b> BHB071260	Flood 60°
BHB07123065L	Elliptical 30/65°

### **2D DRAWING:**



**Project Name:** Date: Type:



### **DRIVING / WORK AREA LIGHTING Product Information**

### **Application**

OEM replacements will out perform the factory lighting by over 80% on the effective work area. Simple quick connect wiring allows for one time wiring and no further electrical wiring to change the fixture. 3D analysis allows for site specific aiming with our patented aiming system. Industry leading LED light output, size, weight and reliability for reduced unscheduled maintenance.

### **SPECIFICATIONS BHB HEAVY DUTY 20 LED**

Mechanical Information:	
Fixture Weight:	9.25 lbs (4.2kg)
Shipping Weight:	10.35 lbs (4.69kg)
Mounting:	Single Bolt M10

### **Electric Specifications:**

Operating Voltage:	11-65VDC	
Wattage:	140W	
Operating Temp:	-40°C ~ 80°C	
Vibration:	60Grms	
Connector:	2 Pin Deutsch	

### **Construction:**

Housing:	Die-Cast 6061 Aluminum
Finish:	Gloss Black & Gloss Yellow Bezel
Lens:	Polycarbonate Lens

### LED

LED:	XP-L(CREE)
Amp Draw:	11.7A@12V
Lifespan:	50,000 hr

### **RATINGS:**

EMC Emission:	(CISPR 25) Edition 3.0 (2008-03) Class 3
Ingress Protection:	IP-68, IP69k

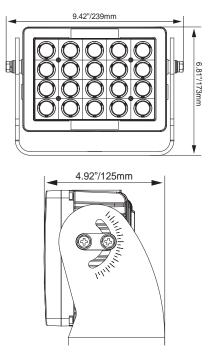


**Project Name:** Date: Type:



PART #:	<b>BEAM PATTERN</b>
2 BHB072060	Flood 60°
BHB07203065	Elliptical 30/65°

### **2D DRAWING:**







### LADDER & ENGINE LIGHTING Product Information

Project Name: Date: Type:

### Application

OEM replacements will out perform the factory lighting by over 80% on the effective work area. Simple quick connect wiring allows for one time wiring and no further electrical wiring to change the fixture. 3D analysis allows for site specific aiming with our patented aiming system. Industry leading LED light output, size, weight and reliability for reduced unscheduled maintenance.

## **SPECIFICATIONS** BLB HEAVY DUTY 4 LED

### **Mechanical Information:**

Fixture Weight:	1.05 lbs (0.48kg)
Shipping Weight:	2.20 lbs (1.0kg)
Mounting:	Single Bolt Trunnion

### **Electric Specifications:**

Operating Voltage:	9-32VDC
Wattage:	20W
Operating Temp:	-40°C ~ 85°C
Vibration:	21Grms
Connector:	2 Pin Deutsch

### **Construction:**

Housing:	Die-Cast 6061 Aluminum
Finish:	Gloss Black
Lens:	Polycarbonate Lens

### LED

LED:	XP-L(CREE)
Amp Draw:	1.67A @ 12VDC 0.83A @ 24VDC
Lifespan:	50,000 hr

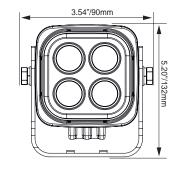
### **RATINGS**:

EMC Emission:	(CISPR 25) Class 1
Ingress Protection:	IP-68, IP69k




PART #:	<b>BEAM PATTERN</b>
3 BLB050460	Flood 60°

### 2D DRAWING:











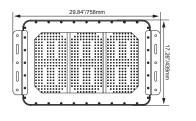
Project Name: Date: Type:

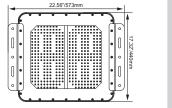
### **ID Board Sign Information:**

Auto Dim/Bright for Day and Night time Operation
Available in 2&3 Digit Models
Red, Yellow, or Green Face Plates

Fixture Weight:	2 lbs (0.9kg)
Wattage	3Digit : 117W 2Digit : 87W
Amp Draw	3Digit : 9.75A@12V   4.88A@24V 2Digit : 6.5A@12V   3.25A@24V
Vibration Rating	15.6 Grms
Application	Vehicle Identification / Load Cap.

### 2D DRAWING:



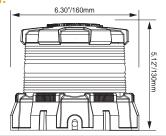


### Heavy Duty Beacon Information:

- Simulated Rotation or Flashing Functions Available in Amber, Blue, Green, Red, and White LEDs

Fixture Weight:	2.96 lbs (1.34kg)
Wattage	36W
Amp Draw	3.0A @12V   1.5A@24V
Vibration Rating	15.6 Grms
Application	Full 360° Visibility Beacon

### **2D DRAWING:**





PART #:	#LEDs / COLOR
MIL-ID02A	2 Amber
MIL-ID02R	2 Red
MIL-ID02G	2 Green
MIL-ID03A	3 Amber
MIL-ID03R	3 Red
MIL-ID03G	3 Green



	PART #:	COLOR
5	MIL-HDBA	Amber
	MIL-HDBB	Blue
	MIL-HDBG	Green
	MIL-HDBR	Red
	MIL-HDBW	White



PHONE 888-489-9820 WWW.VXINDUSTRIAL.COM





### **VISION X USA**

1601 Boundary Blvd Auburn WA 98001 United States of America P: 253-218-2900 www.vxindustrial.com



### **VISION X ASIA**

23-7 Dongtansandan 9-gil Dongtan-myeon Hwaseong-si Gyeonggi-do 18487, Korea P: 82-32-515-4814 www.visionxasia.com